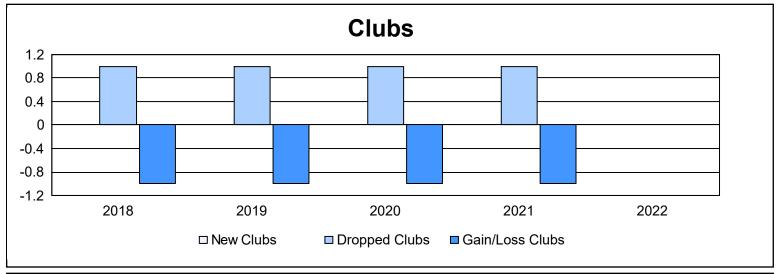
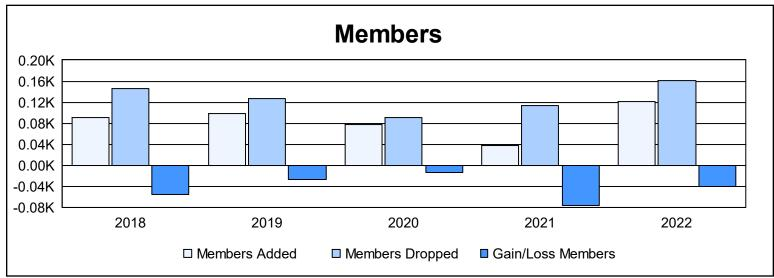
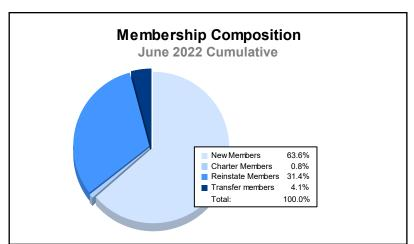
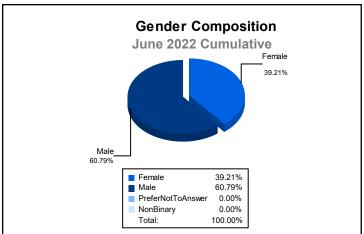
District 33 N As of June 2022 Cumulative

Year	New Clubs	Dropped Clubs	Gain/ Loss Clubs	New Members	Charter Members	Reinstate Members	Transfer Members	Total Member Added	Total Members Dropped	Gain/ Loss Members
2017-2018	0	1	-1	75	1	5	10	91	146	-55
2018-2019	0	1	-1	93	0	5	1	99	126	-27
2019-2020	0	1	-1	62	1	3	11	77	90	-13
2020-2021	0	1	-1	31	0	3	3	37	113	-76
2021-2022	0	0	0	77	1	38	5	121	161	-40
Average	0	1	-1	68	1	11	6	85	127	-42









MBR0065 Page 2 of 2 10/11/2022 7:46:36AM